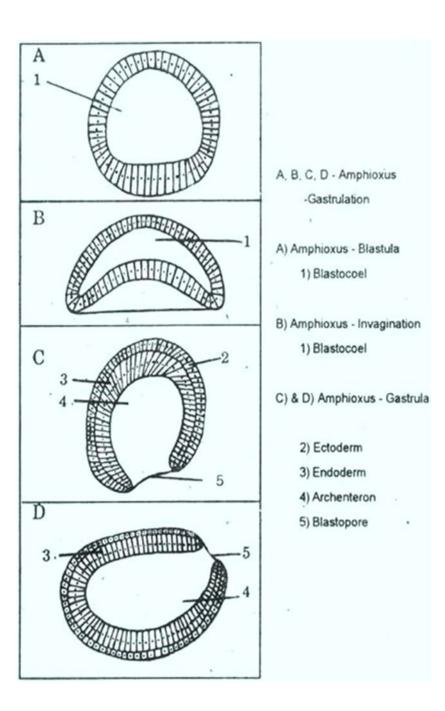
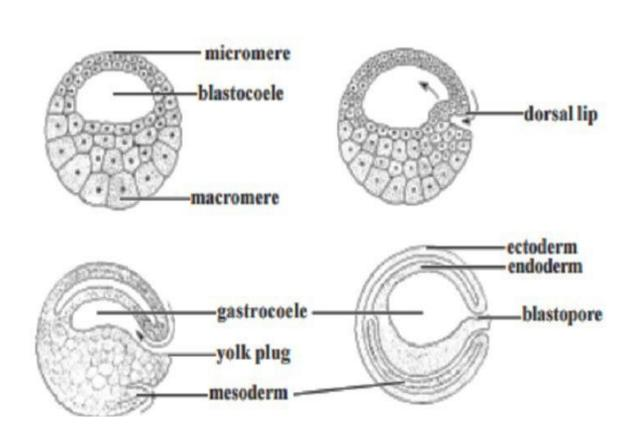
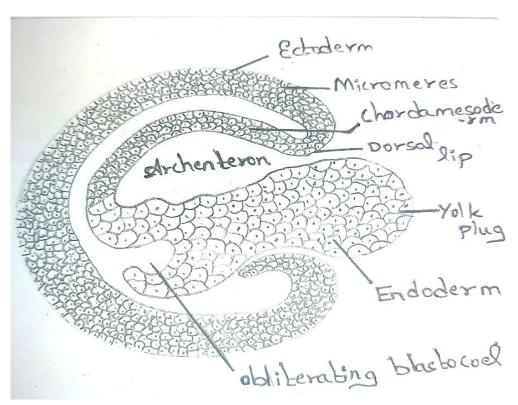
## GASTRULATION IN AMPHIOXUS, FROG AND CHICK



## GASTRULATION IN AMPHIOXUS

## GASTRULATION IN FROG





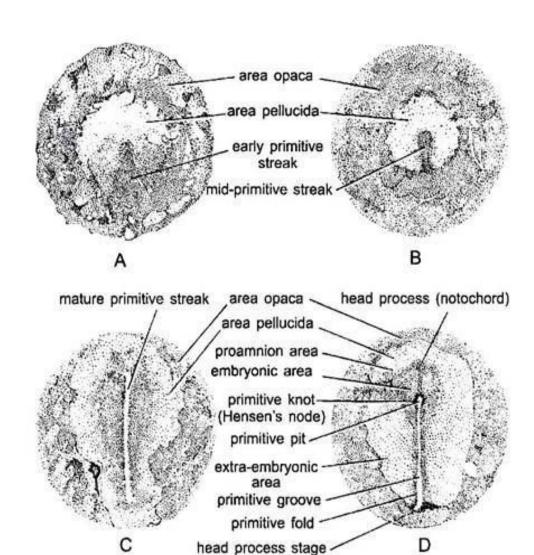


Fig. 38.5. Surface view of chick blastoderm showing development of primitive streak (gastrulation) and head process (neurulation). A-Initial streak (stage 2); B-Intermediate streak (stage 3); C-Definitive streak (stage 4); D-Head process stage (stage 5 embryo of 19 to 22 hours of incubation).

## GASTRULATION IN CHICK

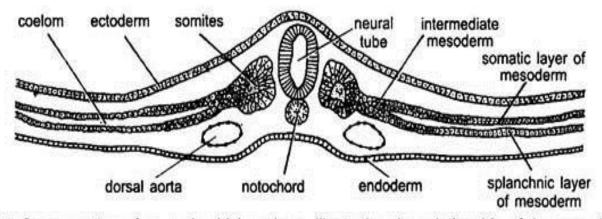


Fig. 38.7. Cross section of an early chick embryo, illustrating the relationship of the germ layers.